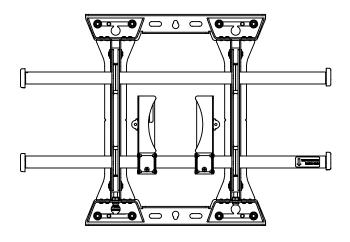


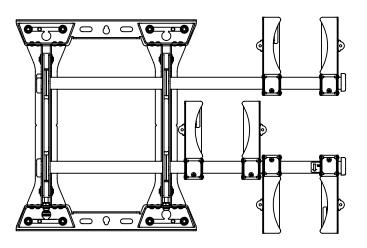
FCA112 POSSIBLE POSITIONS WHEN INSTALLED ON MEDIUM FUSION MOUNTS WITH FCA1S

COMPONENT DIMENSION LIMITS WHEN INSTALLED IN MIDDLE OF BOTTOM BAR

MAX WIDTH = 6.00" **MAX HEIGHT** = 4.75"

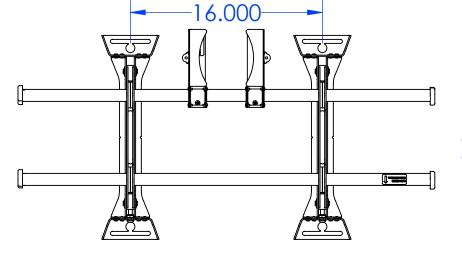


OPTIONAL SIDE POSITIONS FOR MEDIUM, LARGE AND XLARGE FUSION MOUNTS (MEDIUM SHOWN)

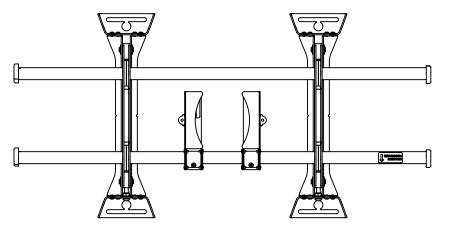




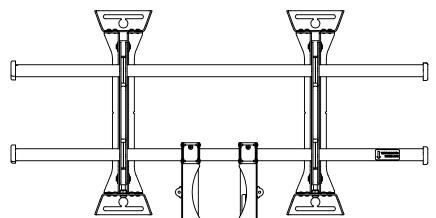
FCA112 POSSIBLE POSITIONS WHEN INSTALLED ON THE **MEDIUM**, **LARGE AND XLARGE FUSION MOUNTS**



COMPONENT DIMENSION LIMITS WHEN INSTALLED IN MIDDLE OF UPPER BAR MAX WIDTH = STUD DISTANCE - 6.25" MAX HEIGHT = N/A



COMPONENT DIMENSION LIMITS WHEN INSTALLED IN MIDDLE OF BOTTOM BAR MAX WIDTH = STUD DISTANCE - 2.50" MAX HEIGHT = 4.75"



COMPONENT DIMENSION LIMITS WHEN INSTALLED IN MIDDLE OF LOWER BAR MAX WIDTH = STUD DISTANCE - 6.25" MAX HEIGHT = N/A

THE INFORMATION AND DESIGNS CONTAINED IN THIS DRAWING ARE CONFIDENTIAL AND THE PROPRIETARY PROPERTY OF MILESTONE AV TECHNOLOGIES NEITHER THIS DESIGN NOR ANY INFORMATION CONTAINED IN THIS DRAWING MAY BE REPRODUCED OR DISCLOSED TO OTHERS WITHOUT THE EXPRESS WRITTEN CONSENT OF MILESTONE AV TECHNOLOGIES.

6

CAD GENERATED DRAWING, DO NOT MANUALLY UPDATE.					6436 CITY WEST PK	
DRAWN BY	JF	2/20/2015		CHIEF	PHONE: 866-977-3 FAX: 877-894-6918	
ENG APPROVAL			FUSION SECURE CPU/MEDIA PLAYER			
MFG APPROVAL			ADAPTOR			
QA APPROVAL			MODEL NO. FCA112			
SHEET 2 OF 2		SCALE 1:4	SIZE B	TECH-000673		REV.